



### Features/Benefits

- Power switching up to 16 AMPS
- Sub-panel and Front-panel mounting
- PC and quick connect terminals
- Multi-position and multi-pole function
- RoHS compliant

### Typical Applications

- Computers
- Power supplies
- Appliances
- Fitness equipment
- Off-road vehicles



#### **Specifications**

CONTACT RATING: 16 AMPS @ 125, 250 V AC; 1/4 HP @ 125 V AC; 1/2 HP @ 250 V AC; 6 AMPS @ 48 V DC, 2 AMPS @ 60 V DC, 11 AMPS @ 30 V DC

ELECTRICAL LIFE: 10,000 make-and-break cycles at full load.

INSULATION RESISTANCE:  $10^9 \Omega$  min.

DIELECTRIC STRENGTH: 1,000 Vrms min. @ sea level.

OPERATING TEMPERATURE: -20°C to +85°C

#### **Materials**

HOUSING & ACTUATOR: 6/6 nylon (UL 94V-2), black, finish: matte.

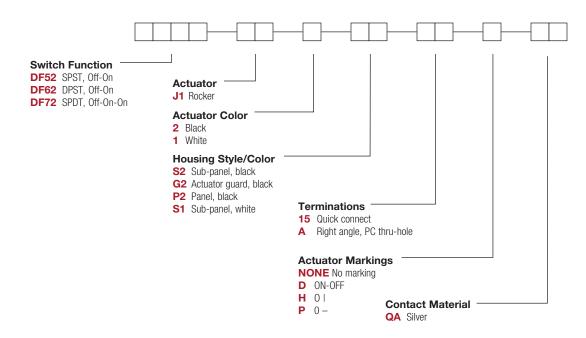
CONTACTS: Fine silver, silver plated. TERMINALS: Copper, silver plated.

CONTACT SPRING: Music wire or stainless steel.

**NOTE:** Specifications and materials listed above are for standard switches. For information on specific and custom switches, consult Customer Service Center.

### **Build-A-Switch**

To order, simply select desired option from each category and place in the appropriate box. Available options are shown and described on pages G-74 thru G-76. For additional options not shown in catalog, consult Customer Service Center.





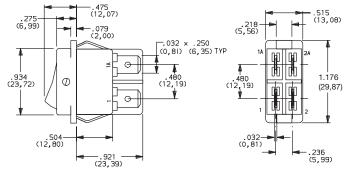
G

## **DF Series Power Rocker Switches**

#### **SWITCH FUNCTION**

	SWITCH FUNCTION		CONNECTED TERMINALS			
		POS. 1	POS. 2	POS. 1	POS. 2	
NO. POLES	MODEL NO.	4		4		SCHEMATIC
SP	DF52	OFF	ON	OPEN	1-1A	SPST 1A
DP	DF62	OFF	ON	OPEN	1-1A, 2-2A	DPST 1A 2A

Part Number shown DF62J12S215QA



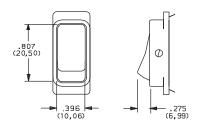
Actuator shown in Pos. 1

NO. POLES	MODEL NO.	POS. 1	POS. 2	POS. 3	POS. 1	POS. 2	POS. 3	SCHEMATIC
SP	DF72	OFF	ON	ON	OPEN	1 / 2-2A	1 / 2-1A 1 / 2-2A	POS. 1 POS. 2 POS. 3  1a 2a 1a 2a 1a 2a  1 2 1 2 1 2

All models c**FL**°us



J1 ROCKER



OPTION CODE	ACTUATOR COLOR		
2	BLACK		
1	WHITE		

NOTE: Actuator finish: matte. Other colors available, consult Customer Service Center.

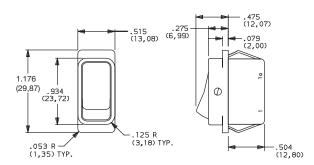


Dimensions are shown: Inches (mm)



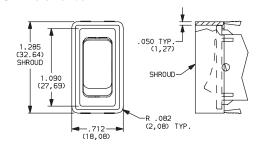


S SUB-PANEL



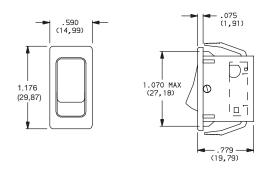
NOTE: DF52 & DF62 models only.

G2 ACTUATOR GUARD



**NOTE:** Not available with 'A' termination. Available in black only.

P PANEL



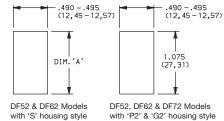
**NOTE:** Not available with 'A' termination. Available in black only.

OPTION CODE	HOUSING COLOR		
2	(STD.) BLACK		
4	WHITE		

NOTE: Housing finish: matte. Other colors available, consult Customer Service Center

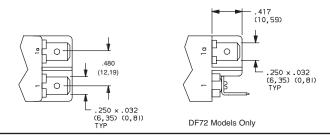
#### PANEL MOUNTING

PANEL THICKNESS	DIM 'A'
.029048	1.021
(0,74) (1,22)	(25,93)
.048–.078	1.029
(1,22) (1,98)	(26,14)
.078–.117	1.045
(1,98) (2,97)	(26,54)
.075–.140	1.075
(1,91) (3,56)	(27,31)

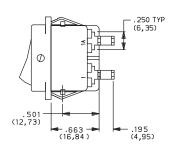


# TERMINATIONS ----

15 QUICK CONNECT

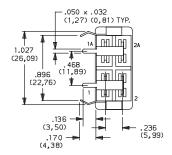


A RIGHT ANGLE, PC THRU-HOLE

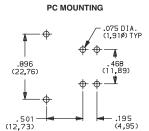


Actuator shown in Pos. 1

NOTE: DF52 and DF62 Models Only



G-76



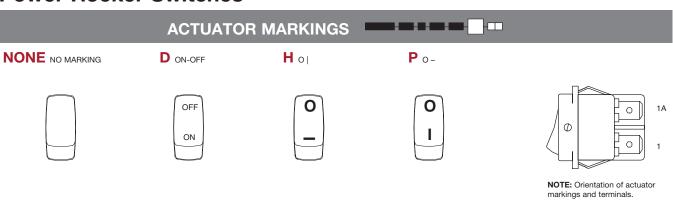


Dimensions are shown: Inches (mm) Specifications and dimensions subject to change



G

# **DF Series Power Rocker Switches**



'D, H, & P' marking options: marking color white, standard for all actuator colors except white.

Marking color black, standard for white actuators. Consult Customer Service Center for other available marking colors.

### CONTACT MATERIAL

OPTION CODE	CONTACT AND TERMINAL MATERIAL	RATINGS		
QA	SILVER 1,2	POWER	16 AMPS @ 125, 250 V AC; 1/4 HP @ 125 V AC; 1/2 HP @ 250 V AC; 6 AMPS @ 48 V DC (UL), 2 AMPS @ 60 V DC, 11 AMPS @ 30 V DC	
			16 AMPS @ 125, 250 V AC; 1/4 HP @ 125 V AC; 1/2 HP @ 250 V AC (UL)	

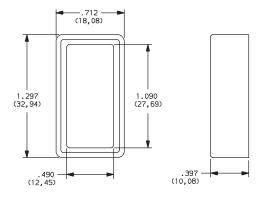
<sup>\*</sup> Note: See Technical Data section of this catalog for RoHS compliant and compatible definitions and specifications.

All models c Us

<sup>2</sup> TERMINALS: Copper, silver plated.

### **AVAILABLE HARDWARE**

### **Actuator Guard**



PART NO. 285B02000

Material: Nylon 6/6 Finish: Matte



Dimensions are shown: Inches (mm)
Specifications and dimensions subject to change



<sup>&</sup>lt;sup>1</sup> CONTACTS: Fine silver, silver plated.

# **Mouser Electronics**

**Authorized Distributor** 

Click to View Pricing, Inventory, Delivery & Lifecycle Information:

## **C&K Switches:**

<u>DF62J19S215PQF</u> <u>DF62J12P215QF</u> <u>DF52J12S2APQA</u> <u>DF62J12S2ADQA</u> <u>DF62J12S215HQA</u> <u>DF62J12P215HQA</u> <u>DF52J12S2AHQA</u> <u>DF62J12P215PQA</u>