



K22 Series Right Angle PCB Mount .318" Footprint

Ordering Information

K22 – E	3 25	S -	– N	
Series Sh		Contact	Mounting	Plating
Si		Type	Options	Options

Series

K22 - Kycon D-Subminiature Connector, Right Angle, PCB Termination, .318 Footprint K22HT - Reflow Compatible Version

Shell Size

- E 9 Contacts
- A 15 Contacts
- B 25 Contacts
- C 37 Contacts

Number of Contacts 9, 15, 25, 37

Contact Type

P - Pin Contact (Plug) S - Socket Contact (Receptacle)

Mounting Options (See Page 35)

Plating Options

6

Designator	Plating Description
Standard	Gold flash over nickel on contacts. Gold flash over nickel or tin/lead over nickel on soldertails.
15	15μ" gold over nickel on mating end of contacts. Tin/lead over nickel on soldertails.
30	30µ" gold over nickel on mating end of contacts. Tin/lead over nickel on soldertails.

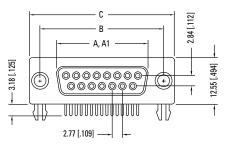
Performance Specifications (see page 4)

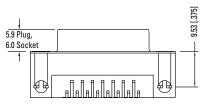
D-SUBMINIATURE CONNECTORS

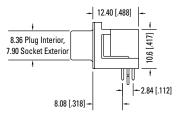
K22 Series

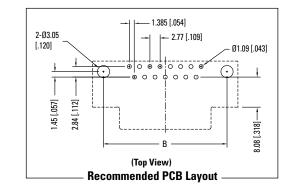
K22 Series Dimensions

Pictured with Board Lock Option, Dimensions in mm [In]









Shell Size In mm	A ± .010 ±0.25	A1 ±.010 ±0.25	B ±. 005 ±0.13	С ±.015 ±0.38
9	. 643	.666	.984	1.213
(E)	16.33	16.92	24.99	30.81
15	.971	.994	1.312	1.541
(A)	24.66	25.25	33.32	39.14
25	1.511	1.534	1.852	2.088
(B)	38.38	38.96	47.04	53.04
37	2.159	2.182	2.500	2.729
(C)	54.84	55.42	63.50	69.32

A = Exterior of Female Shell (S) A1 = Interior of Male Shell (P)

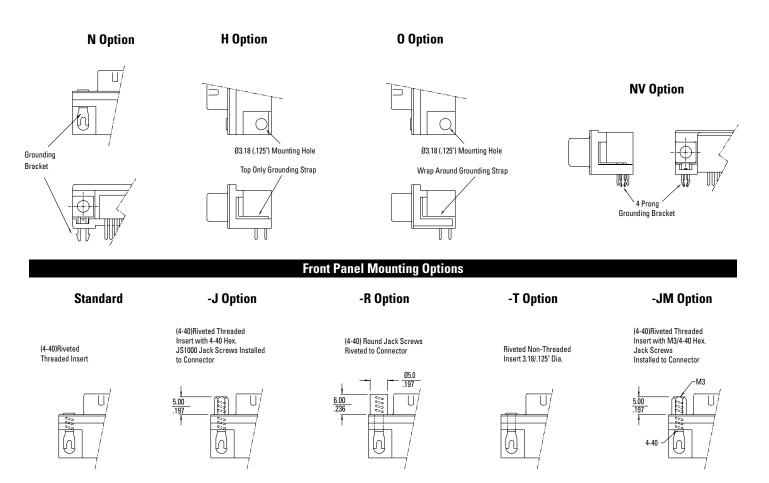


Mounting Options

Mounting Options K22, KF22, K66, KF66

	PCB Mounting Options			
Front Panel Mounting Options	Grounding Board Locks	Top Only Grounding Straps with Non-Threaded .125" Diameter Mounting Holes	Wrap Around Grounding Straps with Non-Threaded .125" Diameter Mounting Holes (K22/KF22/Only)	4 Prong Board Locks
Riveted Threaded Inserts	N	н	ο	NV
Riveted Threaded Inserts with 4-40 Hex. Jack Screws Installed	NJ	LН	LO	NVJ
4-40 Round Jackscrews Riveted to Connector	NR	HR	OR	NVR
Non-Threaded Riveted Inserts	NT	нт	от	NVT
Riveted Threaded Inserts with M3/4-40 Hex. Jack Screws Installed	NJM	НЈМ	OJM	NVJM

PC Board Mounting Options





KYCON continues its leadership in D-Subminiature connectors by offering a complete line of sizes and options.

PC99 Colors Available:

- HD15: Blue
- DB15: Gold
- DB25: Burgundy
- DB09: Teal



D-SUBMINIATURE CONNECTORS

Performance Specifications

Materials and Finish

Shell

Steel Material, Tin Finish, and Indentations (Dimples) on Plug Only Insert

Standard: PBT Thermoplastic, Black Color, 30% Glass Filled, 94V-0 Rated Reflow Compatible: High Temperature Thermoplastic, Black Color, 30% Glass Filled, 94V-0 Rated

Contact Material

Pin: Brass .040 (1.02) Diameter Standard; .030 (0.76) Diameter High Density Socket: Phosphor Bronze (Precision Formed Contact) Brass (Precision Machined Contact)

Contact Finish-Standard

Gold Flash Over 0.0001 (0.00254) Nickel on Mating End of Contacts Tin/Lead Over Nickel or Gold Flash Over Nickel on Solder Tails

Riveted Insert

Brass Material, Nickel Finish

Mechanical Characteristics

Contact Retention

Precision Machined Contact 10 Lbs, Precision Formed Contact 10 Lbs

Contact Extraction Force

Typ. 4 Oz.

Contact Insertion Force Typ. 9 Oz.

Durability 1,000 Insertion Cycles Min (With Standard Plating)

Operating Temperature Rating -55°C to +125°C

Electrical Characteristics

Contact Current Rating Precision Machined Contact 7.6 Amps Precision Formed Contact 5.0 Amps (Except K99 Series)

Contact Resistance Precision Machined Contact 5 Milliohms Max Precision Formed Contact 8 Milliohms Max

Dielectric Withstanding Voltage 1000 V AC Min for 1 Minute

Insulation Resistance 5000 Megohms Min

Processing Characteristics

Soldering Temperature Rating

High Temperature Plastic: 230°C for 30 Seconds, 260°C for 10 Seconds

Plating Options

Designator	Plating Description
Standard	Gold Flash over Nickel on Contacts. Gold Flash over Nickel or Tin/Lead over Nickel on Solder Tails.
15	15µ" Gold over Nickel on Mating End of Contacts. Tin/Lead over Nickel on Solder Tails.
30	$30\mu^{\!\prime}$ Gold over Nickel on Mating End of Contacts. Tin/Lead over Nickel on Solder Tails.

KYCON Tech Support: **1-888-KYCON-22** or E-mail: sales@kycon.com