Vishay Spectrol



RoHS

COMPLIANT

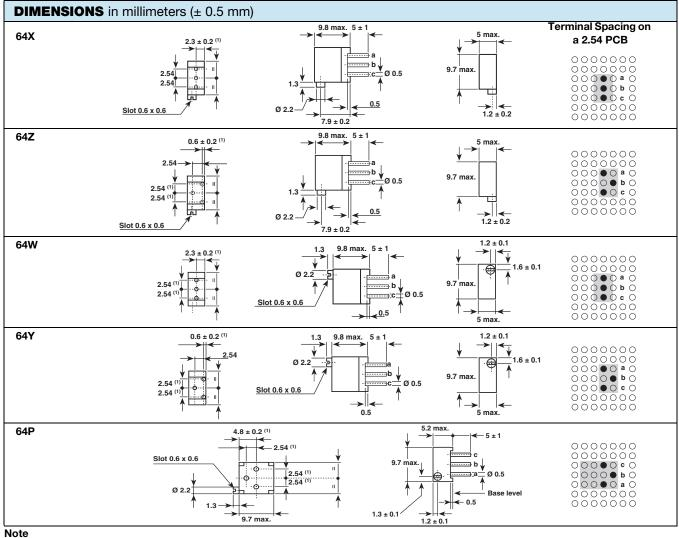
3/8" Square (10 mm) Multi-Turn Cermet Trimmer



The Model 64 is a small size trimmer - $3/8" \times 3/8" \times 3/16"$ answering PC board mounting requirements. Five versions are available which differ by the position of the control screw in relation to the PC board plane and by the spacing of the terminals. Excellent operational stability is provided by the use of a cermet element.

FEATURES

- Industrial grade
- 0.5 W at 70 °C
- Tests according to CECC 41000 or IEC 60393-1
- Contact resistance variation < 1 % typical
- Compliant to RoHS Directive 2002/95/EC



⁽¹⁾ To be measured at base level

Document Number: 57028 Revision: 20-Sep-10



3/8" Square (10 mm) Multi-Turn Cermet Trimmer


64

Resistive element	Cermet				
Electrical travel	21 turns ± 2				
Resistance range	10 Ω to 2.2 MΩ				
Standard series E3	1 - 2 - 2.5 - 5				
T-1Si	ard 10 %				
Tolerance On	5 %				
	ear 0.5 W at + 70 °C				
Power rating	$ \begin{array}{c} 0.5 \\ 0.6 \\ 0.7 $				
Circuit diagram	$ \begin{array}{c} \overset{a}{\bigcirc} & & & \overset{c}{\bigcirc} \\ \overset{(1)}{\swarrow} & \overset{b}{\bigcirc} & & \overset{c}{\rightarrow} & \overset{c}{(3)} \\ \overset{(2)}{\swarrow} & & & & & & \\ \end{array} $				
Temperature coefficient	See Standard Resistance Element table				
Limiting element voltage (linear law)	250 V				
Contact resistance variation	2 % Rn or 2 Ω				
End resistance (typical)	1 Ω				
Dielectric strength (RMS)	1000 V				
Insulation resistance (500 V _{DC})	10 ⁶ ΜΩ				

MECHANICAL SPECIFICATIONS			
Mechanical travel	23 turns ± 5		
Operating torque (max. Ncm)	1.5		
End stop torque	Clutch action		
Net weight	Approx. 0.82 g		
Wiper (actual travel)	Positioned at approx. 50 %		
Terminals	Pure Sn (code e3)		

ENVIRONMENTAL SPECIFICATIONS			
Temperature range	- 55 °C to + 155 °C		
Climatic category	55/125/56		
Sealing	Fully sealed - IP67		

Vishay Spectrol





STANDARD RESISTANCE ELEMENT DATA					
STANDARD		LINEAR LAW			
RESISTANCE VALUES	MAX. POWER AT 70 °C	MAX. WORKING VOLTAGE	MAX. CURRENT THROUGH WIPER	TCR - 55 °C + 125 °C	
Ω	W	V	mA	ppm/°C	
10 20 50 100 250 500 1K 2K 2.5K 5K 10K 20K 25K 50K 100K 250K 500K 100K 250K 500K 1M 2M	$\begin{array}{c} 0.5\\ 0.5\\ 0.5\\ 0.5\\ 0.5\\ 0.5\\ 0.5\\ 0.5\\$	$\begin{array}{c} 2.2\\ 3.2\\ 5\\ 7.1\\ 10\\ 11.2\\ 15.8\\ 22.4\\ 31.6\\ 35.4\\ 50\\ 70.7\\ 100\\ 112\\ 158\\ 224\\ 250\\ 250\\ 250\\ 250\\ 250\\ 250\\ 250\\ 250$	224 158 100 71 50 45 32 22 16 14 10 7.1 5 4.5 3.2 2.2 1.3 1 0.5 0.25 0.13	± 100	

PERFORMANCES				
TESTS	CONDITIONS	TYPICAL VALUES AND DRIFTS		
12515	CONDITIONS	∆ R _T / R _T (%)	∆R ₁₋₂ /R ₁₋₂ (%)	
Load life	1000 h at rated power 90'/30' - ambient temp. 70 °C	± 1 % Contact res. variation: < 1 % Rn	±2 %	
Climatic sequence	Phase A dry heat 125 °C - 30 % Pr Phase B damp heat Phase C cold - 55 °C Phase D damp heat 5 cycles	± 0.5 %	±1%	
Long term damp heat	56 days 40 °C, 93 % RH	\pm 0.5 % Dielectric strength: 1000 V_{RMS} Insulation resistance: $>10^4~M\Omega$	±1%	
Rapid temperature change	5 cycles - 55 °C to + 125 °C	± 0.5 %	$\Delta V_{1\text{-}2} / \Delta V_{1\text{-}3} \leq \pm 1 \%$	
Shock	50 g at 11 ms 3 successive shocks in 3 directions	± 0.1 %	± 0.2 %	
Vibration	10 Hz to 55 Hz 0.75 mm or 10 g during 6 h	± 0.1 %	$\Delta V_{1\text{-}2} / \Delta V_{1\text{-}3} \leq \pm 0.2 \%$	
Rotational life	200 cycles	± 4 % Contact res. variation: < 1 % Rn	_	

MARKING

- Vishay trademark
- Model
- Style
- Ohmic value (in Ω , k Ω , M Ω)
- Tolerance (in %)
- Manufacturing date
- Marking of terminal 3



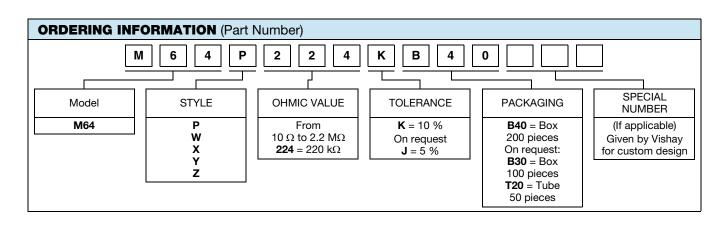
3/8" Square (10 mm) Multi-Turn Cermet Trimmer

Vishay Spectrol

64

PACKAGING

- In box of 200 pieces code B40 (BO200)
- On request:
- In box of 100 pieces code B30 (BO100)
- In tube of 50 pieces code T20 (TU50)



DESCRIPTION (for information only)						
64	Р	220K	10 %		BO200	e3
MODEL	STYLE	VALUE	TOLERANCE	SPECIAL	PACKAGING	LEAD FINISH



Vishay

Disclaimer

ALL PRODUCT, PRODUCT SPECIFICATIONS AND DATA ARE SUBJECT TO CHANGE WITHOUT NOTICE TO IMPROVE RELIABILITY, FUNCTION OR DESIGN OR OTHERWISE.

Vishay Intertechnology, Inc., its affiliates, agents, and employees, and all persons acting on its or their behalf (collectively, "Vishay"), disclaim any and all liability for any errors, inaccuracies or incompleteness contained in any datasheet or in any other disclosure relating to any product.

Vishay makes no warranty, representation or guarantee regarding the suitability of the products for any particular purpose or the continuing production of any product. To the maximum extent permitted by applicable law, Vishay disclaims (i) any and all liability arising out of the application or use of any product, (ii) any and all liability, including without limitation special, consequential or incidental damages, and (iii) any and all implied warranties, including warranties of fitness for particular purpose, non-infringement and merchantability.

Statements regarding the suitability of products for certain types of applications are based on Vishay's knowledge of typical requirements that are often placed on Vishay products in generic applications. Such statements are not binding statements about the suitability of products for a particular application. It is the customer's responsibility to validate that a particular product with the properties described in the product specification is suitable for use in a particular application. Parameters provided in datasheets and/or specifications may vary in different applications and performance may vary over time. All operating parameters, including typical parameters, must be validated for each customer application by the customer's technical experts. Product specifications do not expand or otherwise modify Vishay's terms and conditions of purchase, including but not limited to the warranty expressed therein.

Except as expressly indicated in writing, Vishay products are not designed for use in medical, life-saving, or life-sustaining applications or for any other application in which the failure of the Vishay product could result in personal injury or death. Customers using or selling Vishay products not expressly indicated for use in such applications do so at their own risk and agree to fully indemnify and hold Vishay and its distributors harmless from and against any and all claims, liabilities, expenses and damages arising or resulting in connection with such use or sale, including attorneys fees, even if such claim alleges that Vishay or its distributor was negligent regarding the design or manufacture of the part. Please contact authorized Vishay personnel to obtain written terms and conditions regarding products designed for such applications.

No license, express or implied, by estoppel or otherwise, to any intellectual property rights is granted by this document or by any conduct of Vishay. Product names and markings noted herein may be trademarks of their respective owners.